

# **Prescription Monitoring Program**

### AMDG Evidence-Based Primary Pain Care Conference









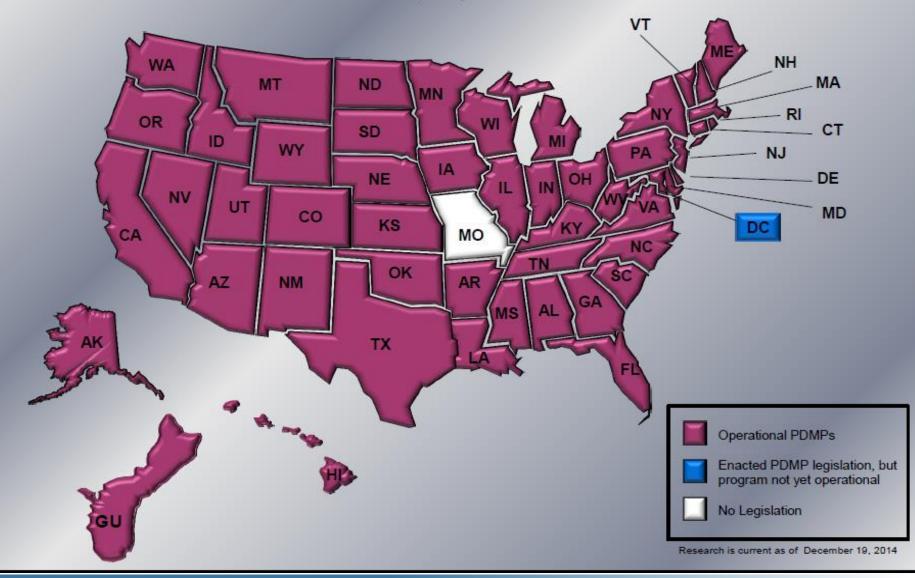
# **Program Overview**

WA Prescription Monitoring Program

#### PDMP Training & Technical Assistance Center

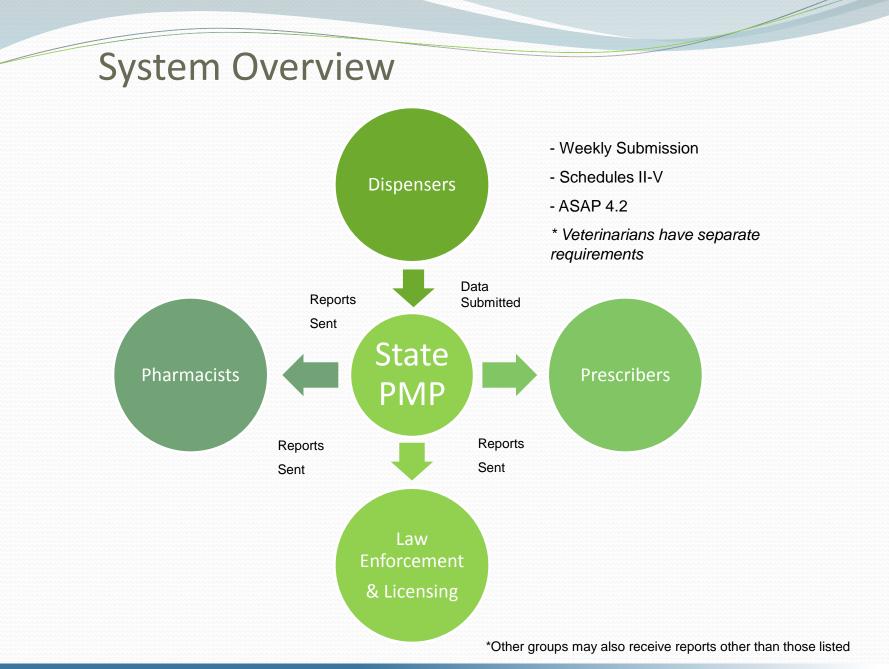
#### Status of Prescription Drug Monitoring Programs (PDMPs)

\* To view PDMP Contact information, hover your cursor over the state abbreviation



DOH's Goals for Washington's PMP

- To give practitioners an added tool in patient care
- To allow practitioners to have more information at their disposal for making decisions
- To get those who are addicted into proper treatment
- To help stop prescription overdoses
- To educate the population on the dangers of misusing prescription drugs
- To make sure that those who do need scheduled prescription drugs receive them
- To curb the illicit use of prescription drugs



Who isn't required to submit data

- Practitioners who directly administer a drug
- A licensed wholesale distributor or manufacturer
- Prescriptions provided to patients receiving inpatient care at hospitals
- Pharmacies operated by the Department of Corrections (unless an offender is released with a dispensing)
- Veterans Affairs, Department of Defense or other federally operated pharmacies (Indian Health Services is now reporting voluntarily & Veterans Affairs (4 of 5 locations))
- Opioid Treatment Programs

## Who Has Access

- Prescribers & dispensers in regards to their patients
- Licensing boards in regards to investigations
- Individuals in regards to any prescription dispensed to them
- DOH/Vendor in regards to program operation
- Law Enforcement/Prosecutor for bona fide specific investigations
- Medical Examiner/Coroner cause of death determination
- HCA (Medicaid), L&I (Worker's Comp), DOC (Offenders)
- De-identified information may be provided for research and education

## Master Acct. Registrations

- Pharmacist 4,479 (44%)
- Medical Doctor 6,094
- Medical Limited 360
- Physician Fellowship 4
- Teaching/Research 3
- Osteopathic Physician 611
- Osteopathic Limited 54
- Physician Assistant 1,234
- Osteopathic Phys. Assist. 22

- Nurse Practitioner 1,896
- Dentist 1,332
- Dental Community Resident 0
- Dental UW Resident 6
- Dental Faculty 1
- Podiatric Physician 94
- Naturopathic Physician 61
- Optometrist 45
- Veterinarian 52

03/31/15 – 11,869 total prescribers registered (30.72% of DEA Registrants)

## **Delegate Accounts for Prescribers**

- The rule allows for "<u>licensed health care practitioner</u> <u>authorized by a prescriber</u>" to access information as a delegate
- Most common delegates are registered nurses and medical assistants
- Same registration process for the delegate
- Prescribers manage (link and un-link) delegate accounts to their main account to make requests on their behalf

# **Key PMP Benefits for Providers**

- CHECK for misuse, multiple prescribers (coordinate care)
- CHECK for drug interactions or other harm
- USE reports for compliance with treatment contracts
- CHECK history of transactions linked to DEA number fraudulent scripts and monthly reporting

# PMP How To 101

# www.wapmp.org

### Links to

- DOH PMP Website
- Educational and Training videos
- WA PMP Statute (RCW)
- WA PMP Rules (WAC)
- WA PMP Resources
- WA PMP Registration for Practitioners & Pharmacists

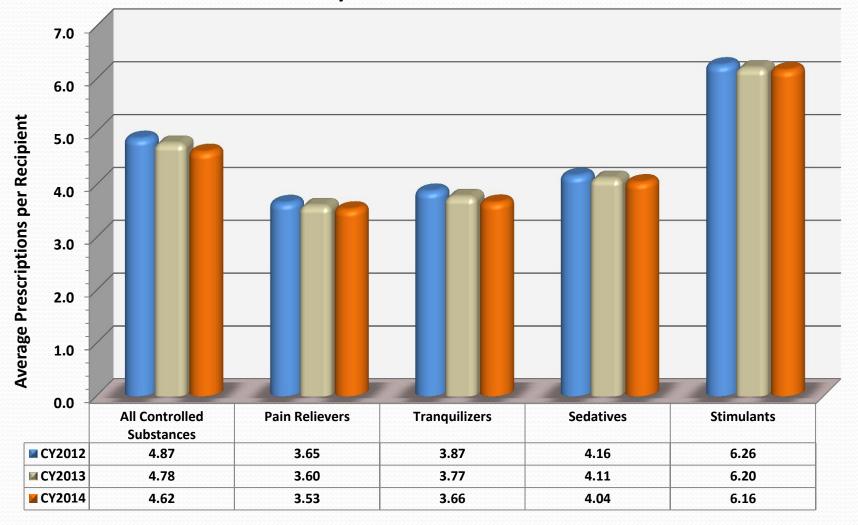
**Customer Satisfaction Survey Comments** 

- "This has changed my practice as an ER Physician. No single thing in the last 10 years has had such a positive impact on my practice and my patients as this program, so thank you!"
- "I really am grateful to have the PMP active. It is absolutely essential for any Pain Management practice and essential for any physician prescribing controlled substances."
- "I believe that this program has literally saved the lives of several of my patients. I have been floored by the number of narcotics dozens of teenaged girls have been obtaining (1500 to 2000 pills in 6 months). I have been able to have meaningful interventions with them and their families."

# Data update

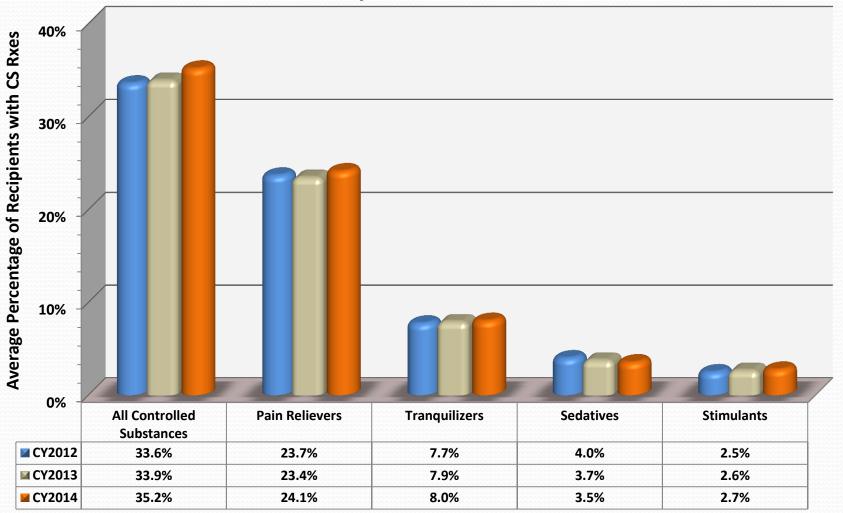
WA Prescription Monitoring Program

#### Three-Year Trend in Prescriptions per Recipient, 2012-2014 Statewide by Class of Controlled Substance

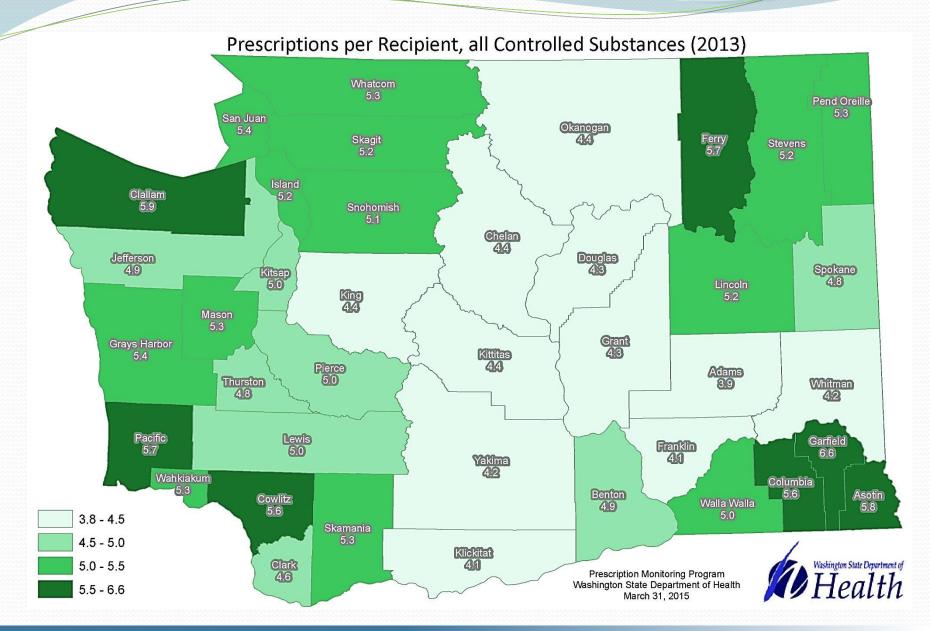


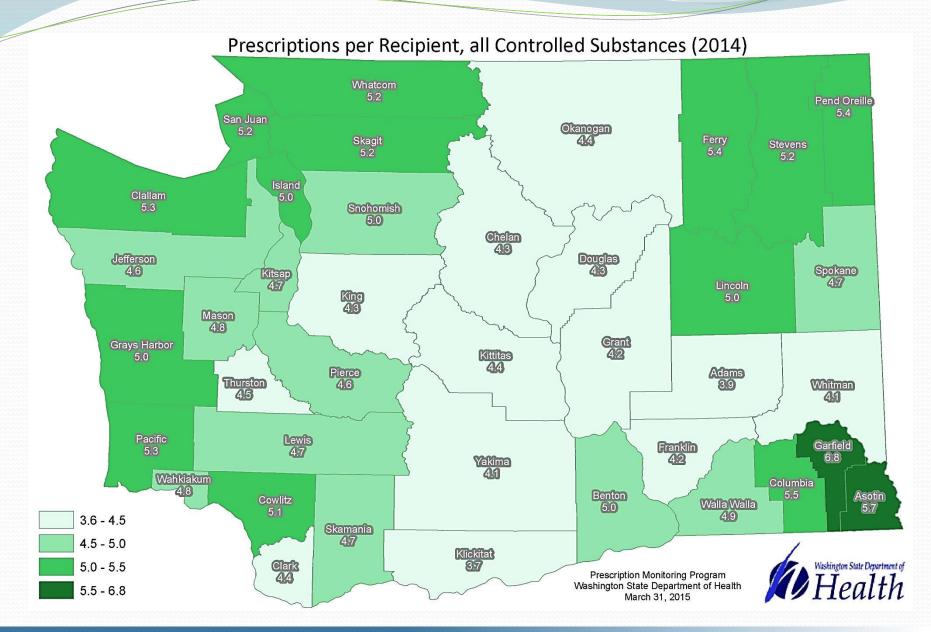
#### Source: Washington Prescription Monitoring Program

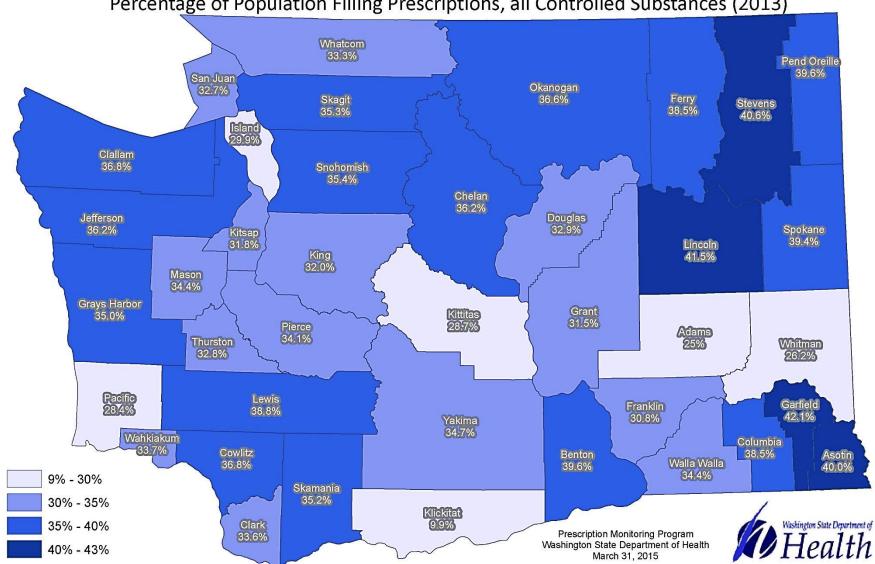
#### Three-Year Trend in % of Residents Filling CS Prescriptions Statewide by Class of Controlled Substance



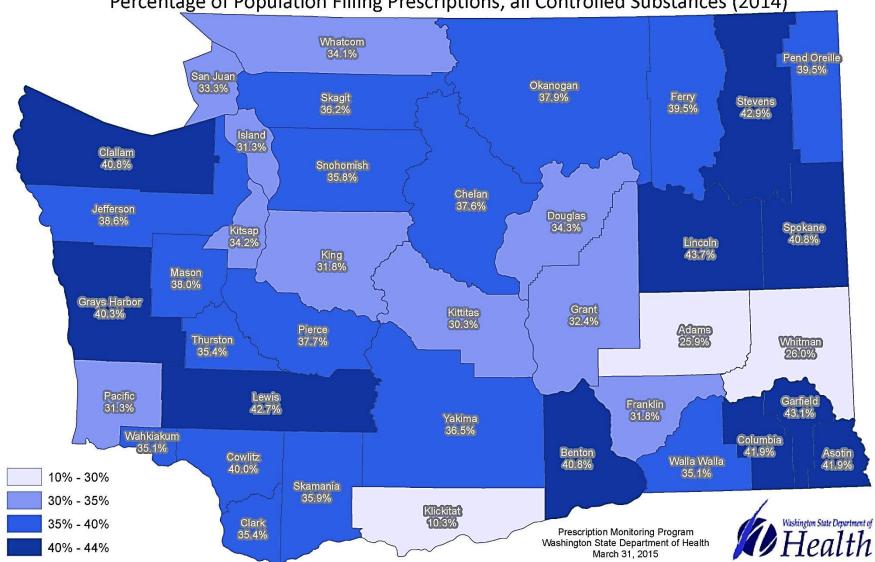
#### Source: Washington Prescription Monitoring Program







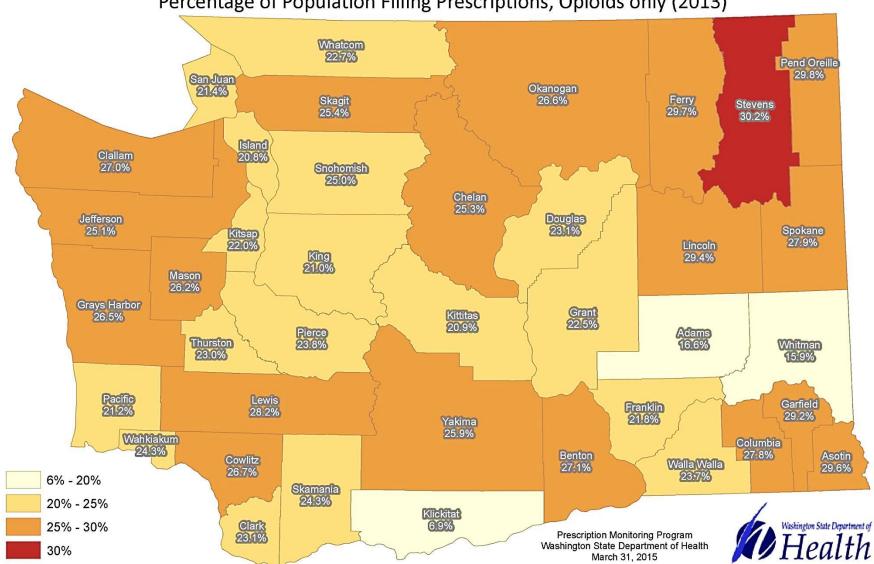
#### Percentage of Population Filling Prescriptions, all Controlled Substances (2013)



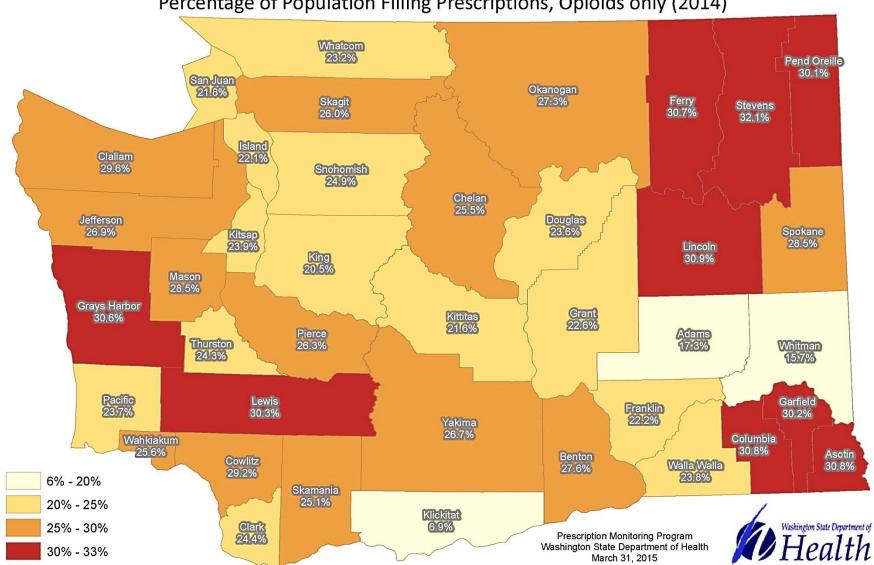
#### Percentage of Population Filling Prescriptions, all Controlled Substances (2014)

Prescriptions per Recipient, Opioids only(2013) Whatcom 3.9 Pend Oreille 4.4 San Juan Okanogan 3.7 Skagit 3.9 Ferry 4.7 Stevens 4.3 Island 3.9 Clallam 4.7 Snohomish 3.9 Chelan 34 Jefferson 3.8 Douglas 3/4 Spokane 3.7 Kitsap 3.6 Lincoln King 32 4.4 Mason 4.1 Grant 33 Grays Harbor 4.4 Kittitas 34 Pierce 3.6 Adams 31 Thurston 3.6 Whitman 34 Pacific 4.5 Lewis 4.0 Garfield Franklin 81 Yakima 33 5.1 Wahkiakum Columbia 4.5 43 Benton 3.6 Asotin 4.5 Cowlitz 4.5 Walla Walla 3.7 3.0 - 3.5 Skamania 4.4 3.5 - 4.0 Klickitat 32 Washington State Department of Health Clark 3.6 4.0 - 4.5 Prescription Monitoring Program Washington State Department of Health 4.5 - 5.1 March 31, 2015

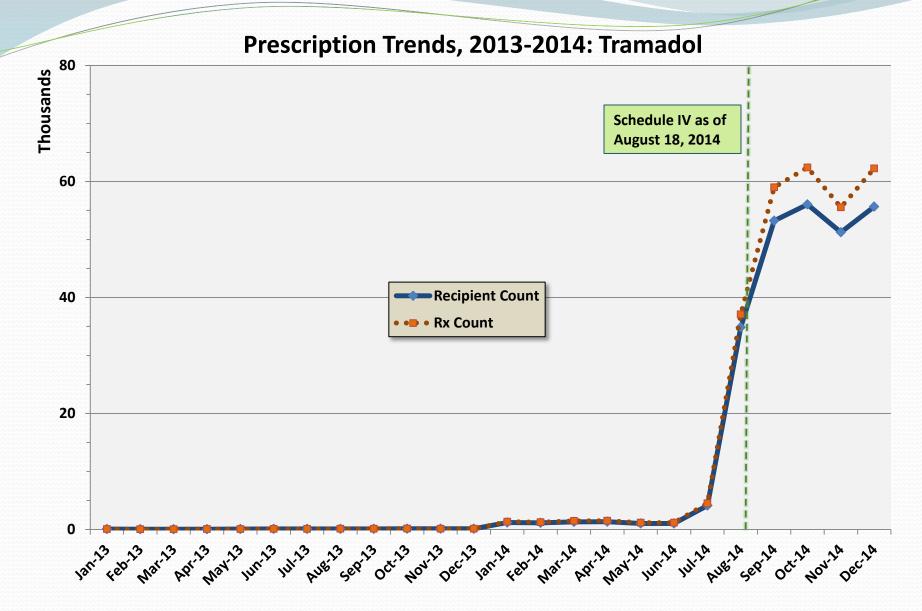
Prescriptions per Recipient, Opioids only(2014) Whatcom 3.8 Pend Oreille 4.6 San Juan 4.0 Okanogan 3.7 Skagit 4.0 Ferry 4.6 Stevens 4.3 Island Clallam Snohomish 3.9 4.3 Chelan 34 Jefferson 3.6 Douglas 34 Spokane 3.6 , Kitsap 3.5 Lincoln King 31 4.4 Mason 3.8 Grant 34 Grays Harbor 4.1 Kittitas 3.5 Fierce 34 Adams 32 Thurston 3.5 Whitman 33 Pacific 4.2 Lewis 3.8 Garfield 5.5 Franklin 82 Yakima 33 Wahkiakum Columbia 4.0 Benton 3.7 4.4 Asotin Cowlitz Walla Walla 3.7 4.5 4.2 2.9 - 3.5 Skamania 3.7 3.5 - 4.0 Klickitat 29 Washington State Department of Health Clark 35 4.0 - 4.5 Prescription Monitoring Program Washington State Department of Health 4.5 - 5.5 March 31, 2015



#### Percentage of Population Filling Prescriptions, Opioids only (2013)



#### Percentage of Population Filling Prescriptions, Opioids only (2014)



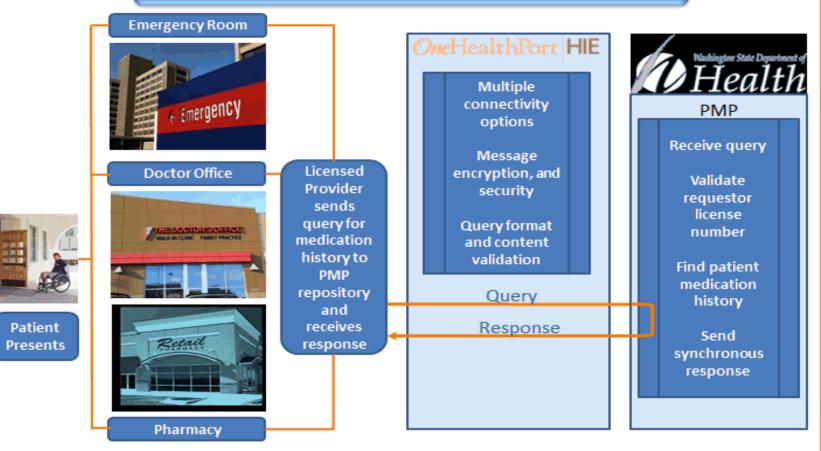
#### Source: Washington Prescription Monitoring Program

# Future enhancements

WA Prescription Monitoring Program

### **Prescription Monitoring Program**

Prescription Monitoring Program (PMP) Transaction Process OneHealthPort – HIE Connection



## PMP & Meaningful Use

- Stage 2: Meaningful Use Approval: WA DOH has obtained approval to list the PMP as an official "other specialized registry" in compliance with stage 2 meaningful use
  - It is listed as an Eligible Professionals (EP) Menu item
  - We feel this will assist trading partners with finding a business reason to connect
- DOH and other state agencies are moving towards mandated participation in the state-wide health information exchange (HIE)
  - DOH has several health systems that will be accessed via the HIE
  - Website: <u>www.doh.wa.gov/healthit</u>



### **PROGRAM CONTACTS**

### Program Staff:

- Chris Baumgartner, Program Director
- Gary Garrety, Operations Manager

### Contact Info:

- Phone: 360.236.4806
- Email: prescriptionmonitoring@doh.wa.gov
- Website: <u>http://www.doh.wa.gov/pmp</u>